

TABLE 1				
STACK HEIGHT	"A"	"B"	"C"	"D"
-03.0	5.375 [.2116]	5.610 [.2209]	5.742 [.2261]	2.200 [.0866]
-04.0	6.375 [.2510]	6.610 [.2602]	6.742 [.2654]	3.200 [.1260]
-07.0	9.375 [.3690]	9.610 [.3783]	9.742 [.2835]	6.200 [.2441]

NOTES:

1. REPRESENTS A CRITICAL DIMENSION.

2. MINIMUM PUSHOUT FORCE FOR TERMINAL, LOCKING CLIP AND WELD TAB: 2.22N [0.50LBF].

2. MINIMUM PUSHOUT FORCE FOR TERMINAL, LOCKING CLIP AND WELD TAI
3. POST HEIGHT VARIATION BETWEEN ANY TWO PINS: 0.13 [.005] MAXIMUM.
4. TEM PARTS TO BE PACKAGED IN TRAYS UNLESS OTHERWISE SPECIFIED.
5. POSITIONS -05 THRU -20 WILL HAVE ONLY ONE SLOT PER SIDE.
POSITIONS -25 THRU -40 WILL HAVE THREE SLOTS PER SIDE.
POSITIONS -45 THRU -50 WILL HAVE THREE SLOTS PER SIDE.
6. SLOTS ONLY AVAILABLE IN -03.0 LEAD STYLE.

7. TEMS-TR ONLY FOR QUANTITIES UP TO 49 PIECES, NO LEADER, TRAILER, OR REEL WILL BE SUPPLIED. FOR QUANTITIES 50-124, NO LEADER, OR TRAILER WILL BE SUPPLIED.

8. ALL SAMPLES AND/OR NO CHARGE ORDERS ARE REQUIRED TO BE PACKAGED IN

SUSPENSION PACKS AND NOT T&R. F:\DWG\MISC\MKTG\TEMX-1XX-XX.X-XX-D-XX-XX-MKT.SLDDRW

UNLESS OTHERWISE SPECIFIED, DIMENSIONS ARE IN MILLIMETERS. TOLERANCES ARE:

**DECIMALS ANGLES** X.X: ±0.3 [.01] X.XX: ±0.13 [.005] X.XXX: ±0.051 [.0020]

PROPRIETARY NOTE THIS DOCUMENT CONTAINS INFORMATION CONFIDENTIAL AND PROPRIETARY TO SAMTEC, INC. AND SHALL NOT BE REPRODUCED OR TRANSFERRED TO OTHER DOCUMENTS OR DISCLOSED TO OTHERS OR USED FOR ANY PURPOSE OTHER THAN THAT WHICH IT WAS OBTAINED WITHOUT THE EXPRESSED WRITTEN CONSENT OF SAMTEC, INC

INSULATOR: ZENITE ZE55201, COLOR: BLACK TERMINAL AND LOCKING CLIP: PHOS BRONZE 510 WELD TAB: BRASS ALLOY 260, FULL HARD



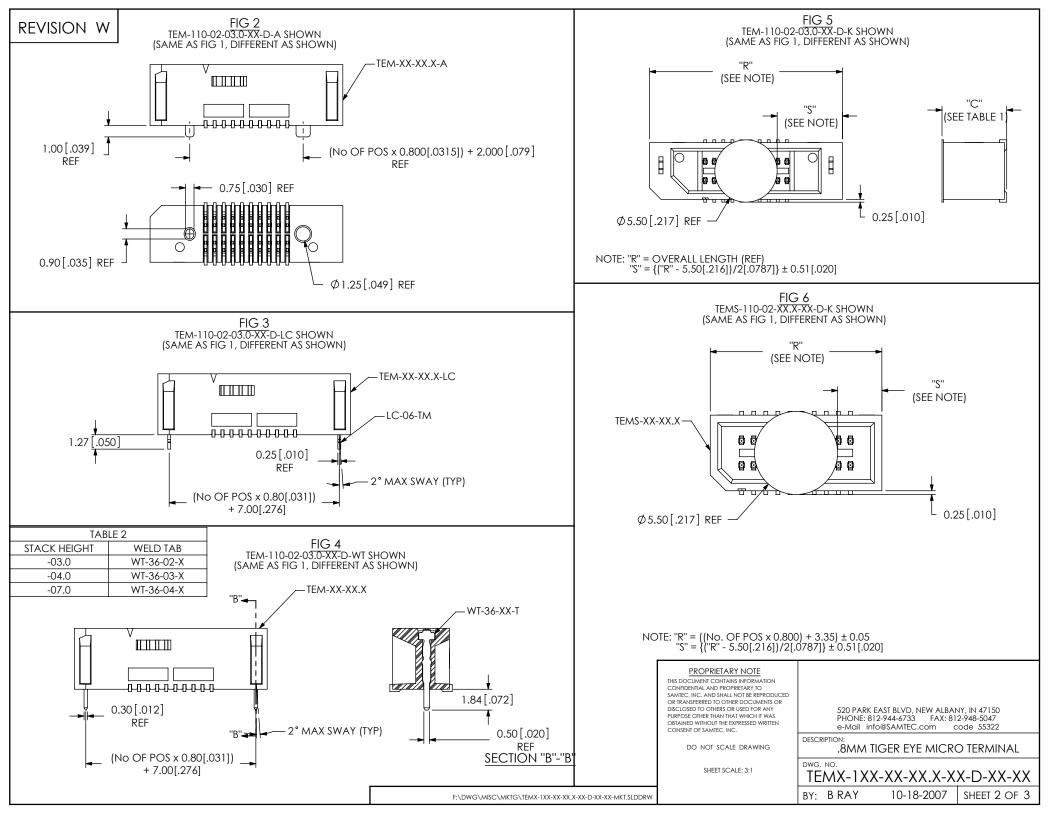
520 PARK EAST BLVD, NEW ALBANY, IN 47150 PHONE: 812-944-6733 FAX: 812-948-5047 e-Mail info@SAMTEC.com code 55322

DESCRIPTION

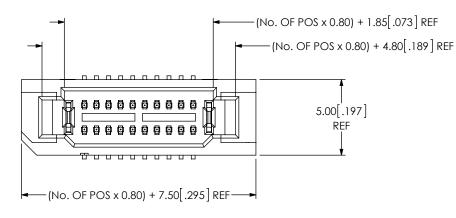
0.8 mm TIGER EYE MICRO TERMINAL

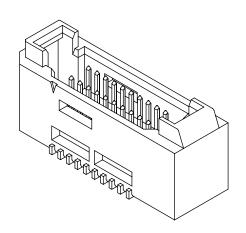
TEMX-1XX-XX-XX.X-XX-D-XX-XX

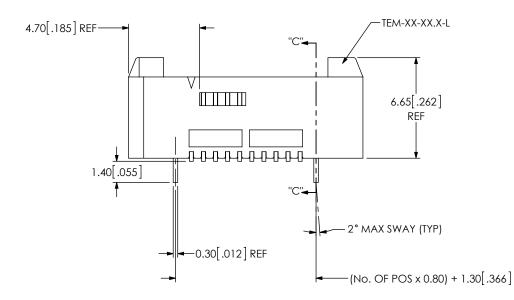
BY: BRAY 10-18-2007 SHEET 1 OF 3



## REVISION W







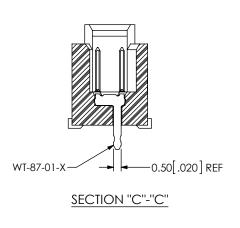


FIG 7 TEM-110-02-03.0-XX-D-L1 SHOWN (SAME AS FIG 1, DIFFERENT AS SHOWN)

## PROPRIETARY NOTE

THIS DOCUMENT CONTAINS INFORMATION CONFIDENTIAL AND PROPRIETARY TO SAMTEC, INC. AND SHALL NOT BE REPRODUCED OR TRANSFERRED TO OTHER DOCUMENTS OR DISCLOSED TO OTHERS OR USED FOR ANY PURPOSE OTHER THAN THAT WHICH IT WAS OBTAINED WITHOUT THE EXPRESSED WRITTEN CONSENT OF SAMMEC, INC.

DO NOT SCALE DRAWING

SHEET SCALE: 4:1

520 PARK EAST BLVD, NEW ALBANY, IN 47150 PHONE: 812-944-6733 FAX: 812-948-5047 e-Mail info@SAMTEC.com code 55322

DESCRIPTION:

.8MM TIGER EYE MICRO TERMINAL

DWG. NO.

TEMX-1XX-XX-XX.X-XX-D-XX-XX
BY: B RAY 10-18-2007 SHEET 3 OF 3